



INDUSTRIAL BELT DRIVE




Industrial Direct Drive Drum Fans

- Economical solution for heavy duty air circulation in light duty commercial applications
- For use where sound levels are less of a priority, like garages and agricultural facilities
- Low maintenance permanently lubricated direct drive motor
- Scratch resistant, powder- coated finish for durability
- Two speed switch controls airflow output
- Heavy duty 22 gauge steel drum is reinforced with tubular cross braces for exceptional durability
- 3 aerodynamically balanced blades made from non-corroding aluminum
- Heavy duty steel fan guards
- Wide and stable base, optional swivel base available
- Features a cord wrap for simple cord storage
- Rugged wheels & double handle design for portability
- 9 Ft Grounded three wire conductor cord & plug, 120V



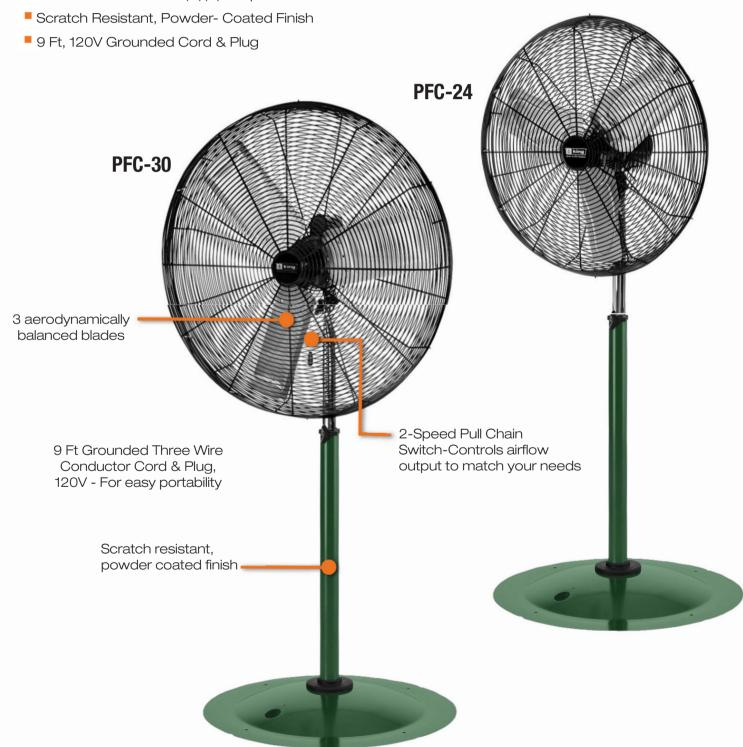
Industrial Belt Drive Drum Fans

- Industrial Belt Drive drum fans were specifically designed for industrial applications where quality, performance, and durability are required
- The high performance motor, belt drive system, and specialized fan blade design combine to maximize airflow and velocity while reducing fan noise
- The easy to roll drum is reinforced with welded cross braces creating a stable motor platform
- Permanently lubricated belt driven motors are quieter and use lower power, extending motor life
- Scratch resistant, powder- coated finish for durability
- Two speed switch controls airflow output
- Rugged 22 gauge steel drum (36" & 42"model) 20 gauge steel drum (48" model)
- 4 aerodynamically balanced blades made from non-corroding aluminum
- Heavy duty steel fan guards
- Wide and stable base
- Features a cord wrap for simple cord storage
- Rugged wheels & double handle design for portability
- 9 Ft Grounded three wire conductor cord & plug, 120V



Industrial High Velocity Oscillating Air Circulators


- King Industrial High Velocity Air Circulators are a powerful industrial-grade solution for cooling workshops, warehouses, factories, gyms and more
- The direct drive motor is dependable, running on less power and require less maintenance compared to other motors
- The 2-speed pull chain switch, direct drive fan has 3 aerodynamically balanced aluminum blades for even, steady airflow and to provide maximum airflow and motor efficiency
- 24" & 30" Industrial Air Circulator with Pedestal Base. Adjustable height from 57" to 75"
- 3 Aerodynamically Balanced Blades
- Meets OSHA 1910.212(A)(5) Requirements



OUTDOOR RATED

Commercial High Velocity Oscillating Air Circulators

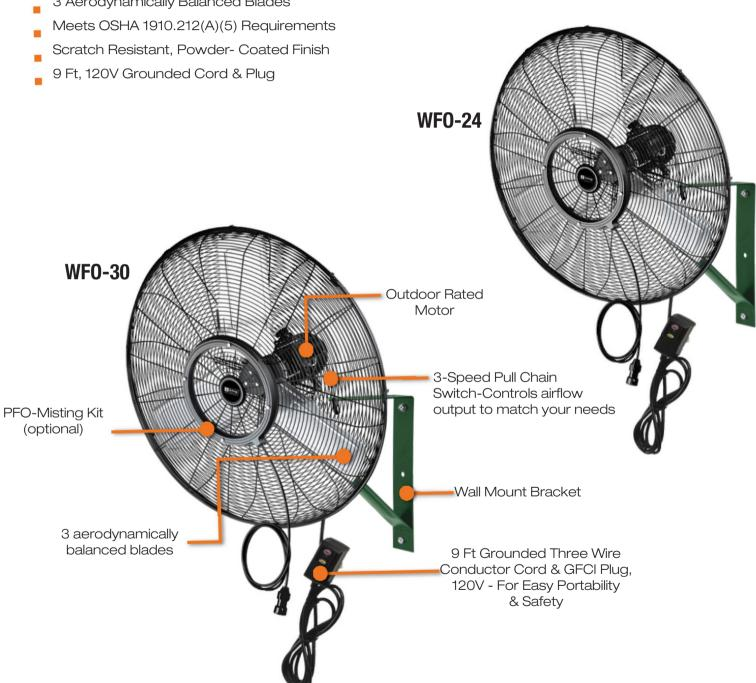
- King Commercial High Velocity Outdoor Rated Oscillating Air Circulators are a powerful commercial-grade solution for cooling workshops, warehouses, factories, gyms and more
- This oscillating fan motion distributes airflow in a 80 degree sweeping motion or from a fixed position.
- The waterproof, totally enclosed direct drive motor is outdoor rated for wet locations.
- The 3-speed pull chain switch, direct drive fan has 3 aerodynamically balanced aluminum blades for even, steady airflow and to provide maximum airflow and motor efficiency
- 24" & 30" Commercial Air Circulator with Pedestal Base. Adjustable height from 57" to 75"
- 3 Aerodynamically Balanced Blades



OUTDOOR RATED

Commercial High Velocity Oscillating Air Circulators

- King Commercial High Velocity Outdoor Rated Oscillating Air Circulators are a powerful commercial-grade solution for cooling workshops, warehouses, factories, gyms and more
- This oscillating fan motion distributes airflow in a 80 degree sweeping motion or from a fixed position.
- The waterproof, totally enclosed direct drive motor is outdoor rated for wet locations.
- The 3-speed pull chain switch, direct drive fan has 3 aerodynamically balanced aluminum blades for even, steady airflow and to provide maximum airflow and motor efficiency
- 24" & 30" Commercial Air Circulator with Pedestal Base. Adjustable height from 57" to 75"
- 3 Aerodynamically Balanced Blades



Industrial High Velocity Direct Drive Drum Fans














king	24" Industrial Direct Drive Drum Fan Swivel	24" Industrial Direct Drive Drum Fan Fixed	30" Industrial Direct Drive Drum Fan Swivel	30" Industrial Direct Drive Drum Fan Fixed	36" Industrial Direct Drive Drum Fan Fixed
King Model #s	DFC-24D-S	DFC-24D	DFC-30D-S	DFC-30D	DFC-36D
Motor Type	Open Motor	Open Motor	Open Motor	Open Motor	Open Motor
Motor HP	1/5	1/5	1/4	1/4	1/3
Fan Diameter (Inch)	24"	24"	30"	30"	36"
Fan Blade (Qty)	3	3	3	3	3
Fan Blade (Material)	Aluminum	Aluminum	Aluminum	Aluminum	Aluminum
Adjustable Angle	Yes	No	Yes	No	No
Wheel Size (Diameter)	5" Dia	5" Dia	5" Dia	5" Dia	6" Dia
Air Delivery (CFM)	7300	7300	8800	8800	11280
Watts	275	275	320	320	480
Amps	2.35	2.35	2.9	2.9	4.4
Volts	120V	120V	120V	120V	120V
RPM	1530	1530	1085	1085	1070
Switch Type	Rotary Switch	Rotary Switch	Rotary Switch	Rotary Switch	Rotary Switch
Speeds (Qty)	2	2	2	2	2
Drive System	Direct Drive	Direct Drive	Direct Drive	Direct Drive	Direct Drive
Power Cord (Ft)	9 Ft	9 Ft	9 Ft	9 Ft	9 Ft
Noise Level (DB)	79	79	77	77	79
Product Dimensions (Inch)	29" x 11.5" x 30"	26.5" x 11" x 23.25"	35.5" x 12.5" x 36.25"	32.75" x 12" x 33.25"	39" x 12" x 39"
Packaging Dimensions (Inch)	29.5" x 11.5" x 31"	27.25" x 11.5" x 28.25"	36.25" x 13" x 37.5"	33" x 12.5" x 34.5"	39.5" x 12.5" x 39.5"
Sheet Metal Gauge (Barrel)	22 Gauge	22 Gauge	22 Gauge	22 Gauge	22 Gauge
Plug Type	3 Prong / Grounded	3 Prong / Grounded	3 Prong / Grounded	3 Prong / Grounded	3 Prong / Grounded
OSHA 1910.212(A)(5) Compliant (1/2" Opening Req.)	Yes	Yes	Yes	Yes	Yes







Industrial High Velocity Belt Drive Drum Fans









n

36" Industrial Belt Drive Drum Fan Fixed

42" Industrial Belt Drive Drum Fan Fixed

48" Industrial
Belt Drive Drum Fan

	rixea	rixea	rixea
King Model #s	DFC-36B	DFC-42B	DFC-48B
Motor Type	Open Motor	Open Motor	Open Motor
Motor HP	1/3	1/2	3/4
Fan Diameter (Inch)	36"	42"	48"
Fan Blade (Qty)	4	4	4
Fan Blade (Material)	Aluminum	Aluminum	Aluminum
Adjustable Angle	No	No	No
Wheel Size (Diameter)	8" Dia	8" Dia	8" Dia
Air Delivery (CFM)	11630	15800	17800
Watts	480	630	980
Amps	4.4	5.7	8.35
Volts	120V	120V	120V
RPM	520	520	490
Switch Type	Rotary Switch	Rotary Switch	Rocker Switch
Speeds (Qty)	2	2	2
Drive System	Belt Drive	Belt Drive	Belt Drive
Power Cord (Ft)	9 Ft	9 Ft	9 Ft
Noise Level (DB)	73	74	81
Product Dimensions (Inch)	38" x 21" x 39"	44" x 21" x 45"	50" x 21" x 50.5"
Packaging Dimensions (Inch)	38" x 14.5" x 39.5"	44.5" x 14.5" x 45.25"	50" x 15.25" x 52"
Sheet Metal Gauge (Barrel)	22 Gauge	22 Gauge	20 Gauge
Plug Type	3 Prong / Grounded	3 Prong / Grounded	3 Prong / Grounded
OSHA 1910.212(A)(5) Compliant (1/2" Opening Reg.)	Yes	Yes	Yes







Industrial High Velocity Air Circulators







king

24" Industrial Air Circulator Direct Drive

30" Industrial Air Circulator Direct Drive

King Model #s	PFC-24	PFC-30
Motor Type	Open Motor	Open Motor
Motor HP	1/4	1/4
Fan Diameter (Inch)	24"	30"
Fan Blade (Qty)	3	3
Fan Blade (Material)	Aluminum	Aluminum
Adjustable Angle	Yes	Yes
Wheel Size (Diameter)	N/A	N/A
Air Delivery (CFM)	8800	9100
Watts	320	320
Amps	2.9	2.9
Volts	120V	120 V
RPM	1100	1100
Switch Type	Pull Chain Switch	Pull Chain Switch
Speeds (Qty)	3	3
Drive System	Direct Drive	Direct Drive
Power Cord (Ft)	9 Ft	9 Ft
Noise Level (DB)	74	76
Product Dimensions (Inch)	27.5" x 11.75" x 57-75"	31.5" x 27" x 62-77"
Packaging Dimensions (Inch)	32.5" x 10.5" x 35.25"	34.5" x 10.5" x 41.5"
Sheet Metal Gauge (Barrel)	N/A	N/A
Plug Type	3 Prong / Grounded	3 Prong / Grounded
OSHA 1910.212(A)(5) Compliant	Yes	Yes








OUTDOOR RATED

Commercial High Velocity Air Circulators


w/Optional Misting Kit











24" Commercial

30" Commercial Oscilating Air Circulator Oscilating Air Circulator

24" Commercial **Wall Mount Oscilating Air Circulator**

30" Commercial **Wall Mount Oscilating Air Circulator**

	Direct Drive	Direct Drive	Direct Drive	Direct Drive	
King Model #s	PF0-24	PF0-30	WF0-24	WF0-30	
Motor Type	Enclosed Motor	Enclosed Motor	Enclosed Motor	Enclosed Motor	
Motor HP	1/6	1/6	1/6	1/6	
Fan Diameter (Inch)	24"	30"	24"	30"	
Fan Blade (Qty)	3	3	3	3	
Fan Blade (Material)	Aluminum	Aluminum	Aluminum	Aluminum	
Adjustable Angle	Yes	Yes	Yes	Yes	
Wheel Size (Diameter)	N/A	N/A	N/A	N/A	
Air Delivery (CFM)	7435	7204	7435	7204	
Watts	220	220	220	220	
Amps	2	2	2	2	
Volts	120V	120V	120V	120V	
RPM	1105/1020/990	1070/930/800	1105/1020/990	1070/930/800	
Switch Type	Pull Chain Switch	Pull Chain Switch	Pull Chain Switch	Pull Chain Switch	
Speeds (Qty)	3	3	3	3	
Drive System	Direct Drive	Direct Drive	Direct Drive	Direct Drive	
Power Cord (Ft)	9 Ft	9 Ft	9 Ft	9 Ft	
Noise Level (DB)	70	75	70	75	
Product Dimensions (Inch)	27.5" x 27.08" x 60"-75"	31.5" x 27.08" x 60"-75"	27.5" x 26.37" x 33.85"	31.9" x 22.83" x 31.10"	
Packaging Dimensions (Inch)	32.5" x 7.87" x 44.50"	32.5" x 7.87" x 44.5"	28.35" x 28.35" x 9.85"	32.30" x 32.30" x 9.85"	
Sheet Metal Gauge (Barrel)	N/A	N/A	N/A	N/A	
Plug Type	GFCI Plug	GFCI Plug	GFCI Plug	GFCI Plug	
OSHA 1910.212(A)(5) Compliant (1/2" Opening Req.)	Yes	Yes	Yes	Yes	











Smart Comfort Solutions

Since 1958

King Electrical Manufacturing Company 9131 10th Avenue South, Seattle, WA 98108 phone 206.763.0400 fax 206.763.7738 king-electric.com